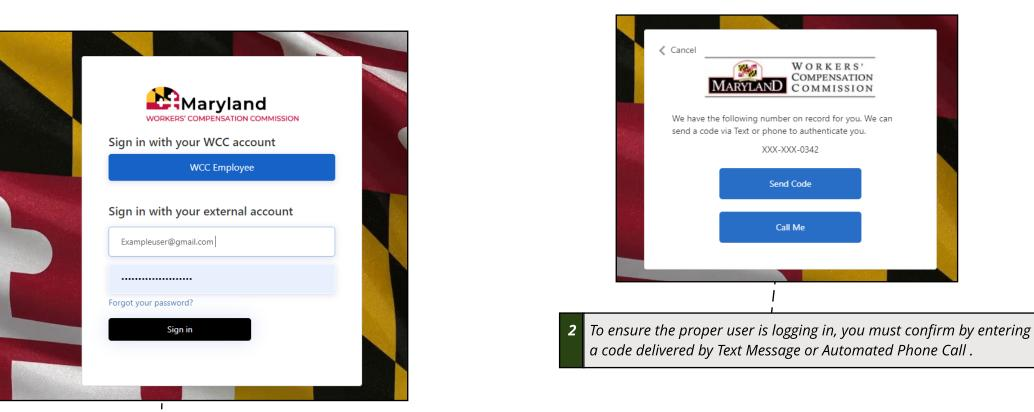
Logging In

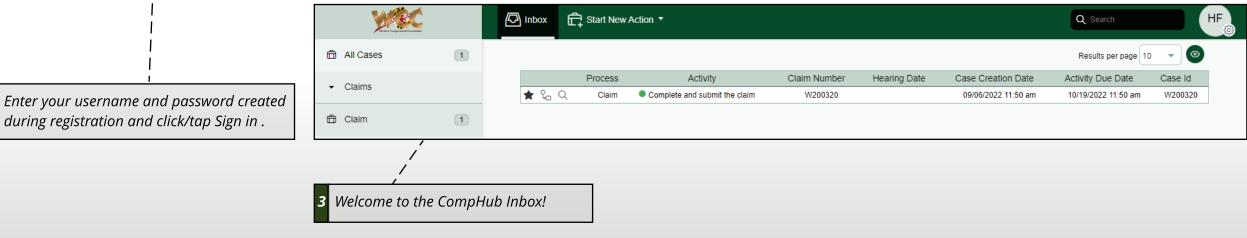
1



Quick Start Guide

Logging into CompHub is quick and easy. Remember to keep your cell phone handy if you're logging on from a PC. CompHub makes use of a concept called two-factor authentication to keep your account safe. CompHub presents users with a crisp, easy to use log-in page.





Navigating the Inbox

Quick Start Guide

The Inbox is essentially CompHub's landing page (presented to the user upon login). You can think of the inbox as your "Homepage". You can initiate processes, view your workload, and edit settings all from this page.

The inbox displays all of your active



JS


() Log out

If you know your Claim Number or "Case ID" you can type it directly into the search bar to find information regarding the Claim and any processes you have access to.

	processes and	processes and their pending activities								,	<u> </u>
		<u> </u>								/	
	Worker's Compression Comm	saion	Inbox	E Start Ne	ew Action 🝷 📿 Qu	eries 🔹 🔛 Reports 🔹			Q Search		DJ
	🛱 All Cases	364	All Cases						Results per page	20 🗸 🏹 📀	Ì
*	🛱 Claim	戶 76		Case Number	Process	Activity	Claim Number	Hearing Date	Case Creation Date	Activity Due Date	
he sidebar	Administrative		\$C	EHR-153	Emergency Hearing Request	Claims Review	W301697	05/30/2023 1:32 pm	05/12/2023 1:46 pm	05/15/2023 12:00 pm	, ,
ontains a	Claims		Ê	CA556	M Claim	Verify MClaim			05/12/2023 10:30 am	05/15/2023 8:30 am	
ollapsible section	_		र्छ	CA549	Medical Claims	Review Controversion	W301696		05/10/2023 12:01 pm	05/10/2023 2:10 pm	
here you can view ` Il your cases	 Hearings 		2 0	SWI-145	Statement of Wage Information	Verify Wage Information	W301682	05/20/2023 11:59 am	05/01/2023 12:57 pm	05/02/2023 12:00 pm	
ctive processes)	 Processes 		Ê	EHR-148	Emergency Hearing Request	Claims Review	W301195	01/30/2023	04/28/2023 1:47 pm	05/01/2023 12:00 pm	
/ subcategory	 Profile 		र्देठ	C17-56	File C17	Verify C17	W301683		04/28/2023 12:16 pm	05/01/2023 12:00 pm	l
nd view a count	WCC Internal		\$C	CLQ-179	Claimant Questionnaire	Review Claimant Questionnaire	W301681		04/28/2023 9:37 am	05/01/2023 9:38 am	
of your cases.	, woo memai		5C	C17-54	File C17	Verify C17	W301680		04/27/2023 8:04 pm	04/28/2023 6:00 pm	
			\$	CA522	Claim	• Complete and submit the claim	CA522		04/27/2023 9:21 am	06/08/2023 9:21 am	
			\$TO	ISS-1492	File/Withdraw Issues	Claims Review	W301675		04/24/2023 1:53 pm	04/25/2023 12:00 pm	
			Ê	CA514	Claim	Verify claim	CA514		04/21/2023 2:40 pm	04/28/2023 2:45 pm	
		E				< < 1 2 3 4 5 6 7	8 9 10 11 1	2 13 14 > >>			

A count of each process' status based on activity due dates (e.g. filing deadlines and Commission business rules) is displayed in the bottom left hand corner. You can click any of the three icons to filter the inbox view to only display processes with the selected status.

= • 363 • 0 • 1 📩



Click/Tap your initials in the top right hand corner to access Accessibility Settings (Default Fon Size), General Information, and most importantly to log out at the end of your session.

Starting a Process

Quick Start Guide

Processes are initiated through the Inbox. It's as simple as selecting the process you would like to begin and entering the required information on the Start Form.

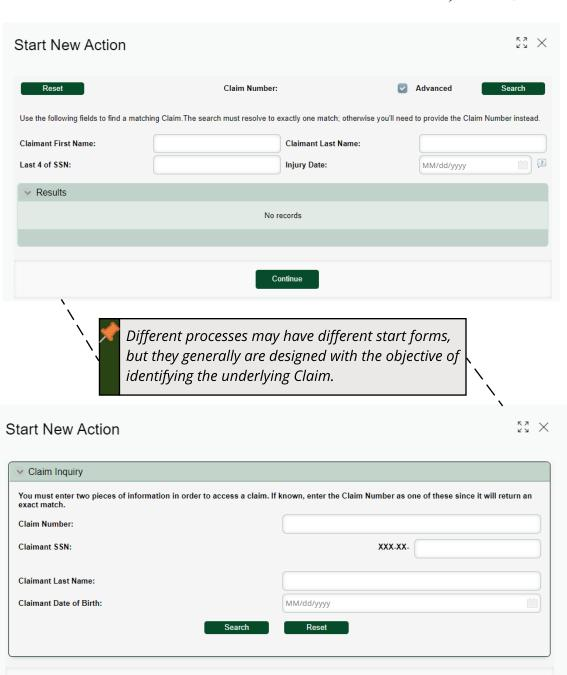
2	Inbox	Start New Action 🔻								
	Recent pr	ocesses	0							
	🛱 Clair									
	Claim at a Glance									
	Medical Claims									
	Manage Voc Rehab Registration									
	File/Withdraw Issues									
	Q									
	All proces	ses 📀								
	Start Nev									
	Administ	trative								
	Auto	Practitioner Notify								
	Claims									
	Hearings	3	>							

Profile

Role Request

Clicking/Tapping "Start New Action" will automatically bring up the processes you've used in the past. Click/Tap on a process name to initiate it.

You can also Click/Tap the Clipboard Icon to view a categorized list of all processes or search for one by typing directly into the space provided.





Quick Reference - CompHub Icons

Quick Start Guide

CompHub is built on top of the Bizagi technical platform that contains certain buttons and icons that may be new to you.

